
Students Satisfaction Survey 2023-2024

466 Responses 06:08 Average time to complete Active Status

1. Gender



2. Which branch you are currently studying in?



3. Class





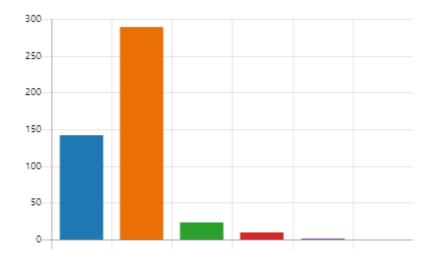
4. How much of the syllabus was covered?

85 to 100%	251
70 to 84%	121
55 to 83%	57
3 0 to 54%	26
Below 30%	11

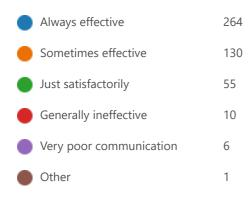


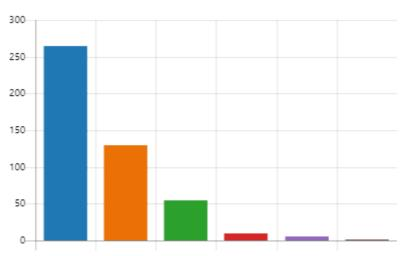
5. How well did the teachers prepare for the classes?

Thoroughly	142
Satisfactorily	289
Poorly	23
Indifferently	10
Won't teach at all	2
Other	0



6. How well were the teachers able to communicate?





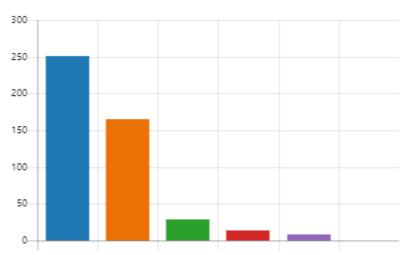
7. The teacher's approach to teaching can best be described as

Excellent	172
Very good	174
Good	90
Fair	23
Poor	7



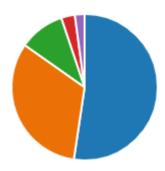
8. Fairness of the internal evaluation process by the teachers.





9. Was your performance in assignments discussed with you?

Every time	244
Usually	151
Occasionally/Sometimes	47
Rarely	14
Never	10

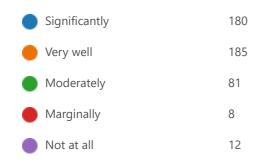


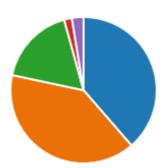
 The institute takes active interest in promoting internship, student exchange, field visit opportunities for students.





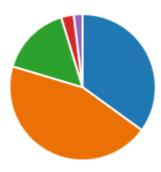
11. The teaching and mentoring process in your institution facilitates you in cognitive, social and emotional growth.





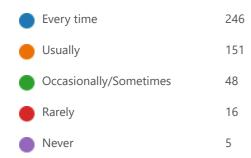
12. The institution provides multiple opportunities to learn and grow.

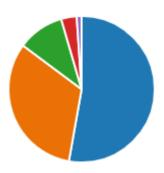
	Strongly agree	163
	Agree	208
•	Neutral	73
•	Disagree	13
	Strongly disagree	9



13. Teachers inform you about your expected competencies, course outcomes and programme

outcomes



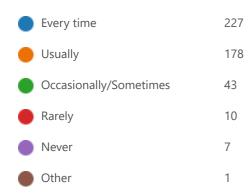


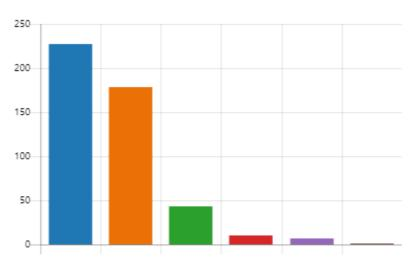
14. Your mentor does a necessary follow-up with an assigned task to you.

Every time	233
Usually	164
Occasionally/Sometimes	45
Rarely	18
I don't have a mentor	6



15. The teachers illustrate the concepts through examples and applications.





16. The teachers identify your strengths and encourage you with providing right level of challenges.

F ul	ly	224
Rea	asonably	156
Par	tially	55
Slig	ghtly	17
Una	able to do so	14

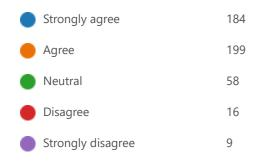


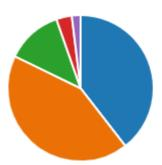
17. Teachers are able to identify your weaknesses and help you to overcome them.





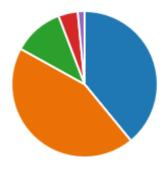
18. The institution makes effort to engage students in the monitoring, review and continuous quality improvement of the teaching learning process.





19. The institute/ teachers use student centric methods, such as experiential learning, participative learning and problem solving methodologies for enhancing learning experiences.

To a great extent	182
Moderate	205
Some what	52
Very little	20
Not at all	7



20. Teachers encourage you to participate in extracurricular activities



21. Efforts are made by the institute/ teachers to inculcate soft skills, life skills and employability skills to make you ready for the world of work.

To a great extent 198

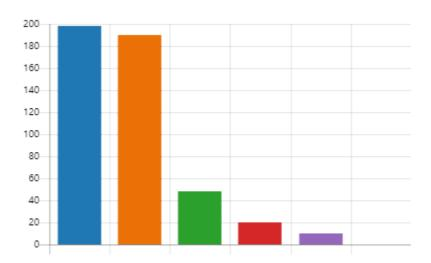
Moderate 190

Some what 48

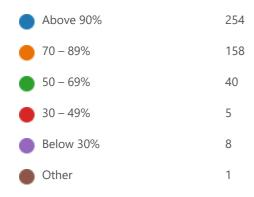
Very little 20

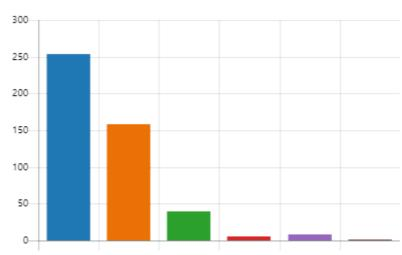
Not at all 10

Other 0



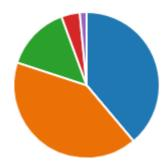
22. What percentage of teachers use ICT tools such as LCD projector, Multimedia (PPT, Video), etc. while teaching.





23. The overall quality of teaching-learning process in your institute is very good.

Strongly agree	181
Agree	192
Neutral	67
Disagree	19
Strongly disagree	7



24. Whether faculty members tell you the attainment of your course outcome?



25. If answer to above question is yes then write name of faculty members who discuss your course outcome. Write Nil in case of answer in no.

Latest Responses

463
Responses

"Every one"

"All teachers"

26. Give three observation / suggestions to improve the overall teaching – learning experience in your institution.

Latest Responses

"... "

Responses

"Tell about future course, scope and career "

"No"

27. How do you rate the overall teaching learning process of Bharati Vidyapeeth's College of Engineering, Lavale, Pune.

466
Responses
4.05 Average Rating